

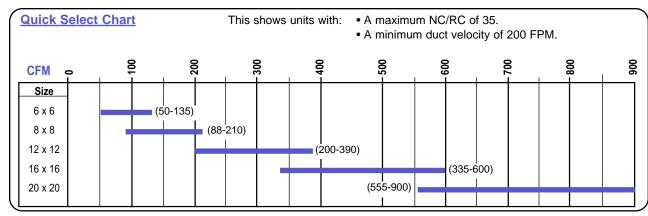
The RSPA17 group is used in maximum security applications where the goal is not only to deter passage through the wall, but also to deter concealment of contraband inside the duct, and where barrier bars may also be required.

Standard Features

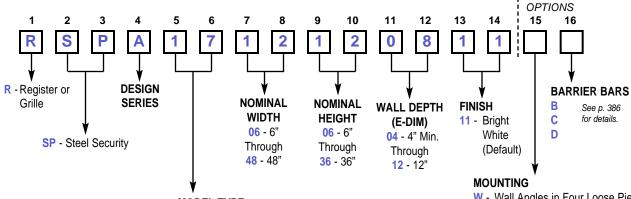
- Face, sleeve and backer plate are 3/16" hot-rolled steel.
- 10 gauge #2 steel mesh is attached between face plate and backer plate.
- Hole pattern in face plate and backer plate is 2" square holes on 2-1/2" centers (1/2" frets).
- 2" x 2" x 3/16" wall angles are provided as standard, in four loose pieces for field welding.
- Barrier bars are 1/2" round bars on 6" centers, both horizontal and vertical, welded at all contact points.
- Standard finish is electrocoat acrylic-baked enamel.
- Standard color is #11 bright white.

Optional Features

• When specified, Option "H" provides the wall angles in four loose pieces for field bolting, with mounting holes pre-punched in the angles, and security nuts and bolts provided.



Model Numbering System



MODEL TYPE

- 17 Grille
- 18 Register
- 19 Grille with Barrier Bars
- 20 Register with Barrier Bars

W - Wall Angles in Four Loose Pieces for Field Welding (Default)

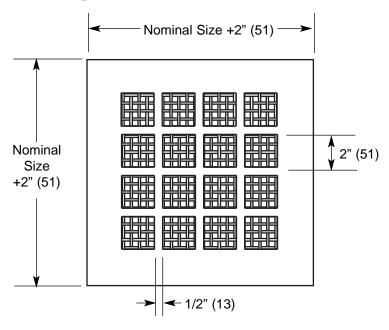
H - Wall Angles in Four Loose Pieces for Field Bolting, with Nuts and Bolts Included and Hole Pre-Punched in Angles

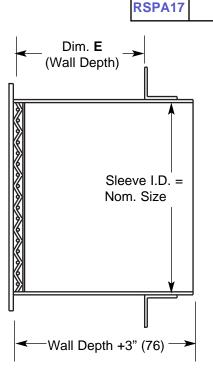


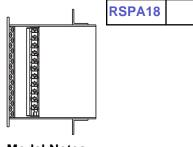
RSPA17 - Grille RSPA18 - Register

RSPA19 - Grille with Barrier Bars

RSPA20 - Register with Barrier Bars

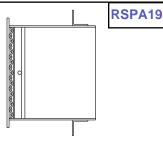






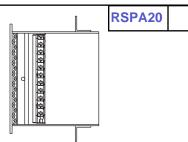
Model Notes:

- Opposed Blade damper is electrogalvanized steel construction.
- 2. Damper is operated via flatblade screwdriver from behind.



Model Notes:

- 1. Barrier Bars are 1/2" (13) round bars installed both horizontally & vertically on 6" (152) centers.
- 2. Bars are welded at all contact points.



Model Notes:

- Opposed Blade Damper is electrogalvanized steel construction.
- 2. Opposed Blade Damper is operated via flat-blade screw driver from behind.
- 3. Barrier Bars are 1/2" (13) round bars installed both horizontally & vertically on 6" (152) centers.
- 4 Bars are welded at all contact points.

Overall Notes:

- 1. Face is 3/16" (5) hot rolled steel with 2" (51) square holes and 1/2" (13) frets.
- 2. Mesh is 10 gauge #2 steel mesh.
- 3. Backer Plate is 3/16" (5) hot rolled steel with 2" square holes and 1/2" (13) frets.
- 4. Sleeve is constructed of 3/16" (5) hot rolled steel.
- 5. Wall Angles are 2" x 2" x 3/16" (51 x 51 x 5) hot rolled steel. They are shipped in 4 pieces for field welding.
- 6. Metric dimensions are given in millimeters.
- 7. Recommended Minimum Wall Opening Size is Listed Size Plus 3/4" (19).
- 8. Size 12" x 12" (305 x 305) with an 8" (203) wall depth is shown above.

www.carnes.com A-365



RSPA17 - Grille

RSPA18 - Register

RSPA19 - Grille with Barrier Bars

RSPA20 - Register with Barrier Bars

6" x 6"	Total Pressure Air Flow (CFM)	0.003 12	0.011	0.026	0.045			
6" x 6"	, ,			0.020	0.045	0.072	0.103	0.140
1	0 1 (110)	14	25	37	50	62	75	87
(.25 ft ²)	Sound (NC)	<10	<10	<10	<10	14	19	23
	Throw (Ft.)	2	6	9	11	14	16	19
8" x 8"	Air Flow (CFM)	22	44	66	88	111	133	155
(.44 ft²)	Sound (NC)	<10	<10	<10	<10	18	23	27
	Throw (Ft.)	2	8	12	15	19	21	25
10" x 10"	Air Flow (CFM)	34	69	104	138	173	208	243
(.69 ft²)	Sound (NC)	<10	<10	<10	15	21	26	30
	Throw (Ft.)	3	10	15	20	24	27	31
12" x 12"	Air Flow (CFM)	50	100	150	200	250	300	350
(1.00 ft ²)	Sound (NC)	<10	<10	<10	17	23	28	32
	Throw (Ft.)	4	12	19	24	30	32	37
14" x 14"	Air Flow (CFM)	68	136	204	272	340	408	476
(1.36 ft²)	Sound (NC)	<10	<10	10	18	25	30	34
	Throw (Ft.)	4	14	22	29	35	38	43
16" x 16"	Air Flow (CFM)	88	177	266	355	444	533	622
(1.78 ft²)	Sound (NC)	<10	<10	12	20	26	31	35
	Throw (Ft.)	5	16	25	33	40	44	50
18" x 18"	Air Flow (CFM)	112	225	337	450	562	675	787
(2.25 ft ²)	Sound (NC)	<10	<10	12	20	27	32	36
	Throw (Ft.)	5	19	29	38	46	49	56
20" x 20"	Air Flow (CFM)	138	277	416	555	694	833	972
(2.78 ft ²)	Sound (NC)	<10	<10	13	21	27	32	37
	Throw (Ft.)	6	21	32	42	52	55	61
22" x 22"	Air Flow (CFM)	168	336	504	672	840	1008	1176
(3.36 ft ²)	Sound (NC)	<10	<10	14	22	28	33	37
	Throw (Ft.)	6	23	35	47	57	60	67
24" x 24"	Air Flow (CFM)	200	400	600	800	1000	1200	1400
(4.00 ft ²)	Sound (NC)	<10	<10	15	23	29	34	38
	Throw (Ft.)	7	25	39	52	63	67	73

Notes on Performance Data

- Performance data is based on tests conducted in accordance with ANSI/ASHRAE Standard 70-1991.
- · Actual performance in the field may vary.
- Testing was conducted in isothermal conditions.
- Sound level values are based on room absorption of 10 db re 10⁻¹² watts.

Units of Measure Used

- Velocity is given in Feet per Minute (fpm).
- Pressure is given in Inches of Water (w.g.).
- Flows are given in Cubic Feet per Minute (CFM).
- Throw is given in feet to a terminal velocity of 50 fpm.
- Sound data is given in Noise Criteria (NC).

A-366

OPTIONS | Security Diffusers, Registers and Grilles CARNES

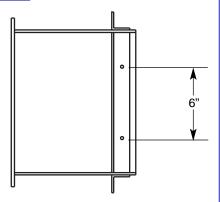
Option "H" - Mounting Angles for Field Bolting onto Wall R&G

Application

The RSPA 51 group is used in security applications where there is a concern that the occupant may attempt suicide. The 3/16" perforated hole pattern is designed to deter passage of any string through the face and back. This hole pattern also prevents any chance to hide contraband. This is not a substitute for proper security practices. Because of the perforated hole pattern, the opposed blade damper needs to be accessed from the back side.

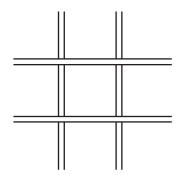
Features

- Mounting angles are provided with holes punched on 6" centers.
- There are a minimum of 2 holes per mounting angle.
- The bolts provided are #1/4-20 x 1" snake-eyes head.
- The nuts provided are 1/4-20 self-locking hex nuts.

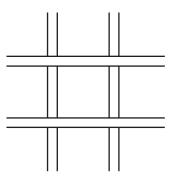


Barrier Bar Options

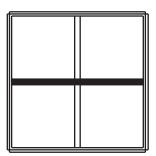
Option B - 1/2" round bar on 6" centers.



Option C - 3/4" round bar on 6" centers.



Option D - 3/4" round bar vertical on 6" centers through horizontal bars (3/8" x 2-1/2") on 12" centers. All intersections are welded.



A-386 www.carnes.com